## **JK3000DF**

## GE 27" Built-In Single Wall Oven

#### **DIMENSIONS AND INSTALLATION INFORMATION (IN INCHES)**

**NOTE:** These ovens are not approved for stackable or side-by-side installations.

**NOTE:** Cabinets installed adjacent to wall ovens must have an adhesion spec of at least a 194°F temperature rating.

**NOTE:** For 27" built-in single ovens, if marks, blemishes or the cutout opening is visible above the installed oven, it may be necessary to add wood shims under the runners and front trim until the marks or openings are covered.

**NOTE:** Door handle protrudes 3" from door face. Cabinets and drawers on adjacent  $45^{\circ}$  and  $90^{\circ}$  walls should be placed to avoid interference with the handle.

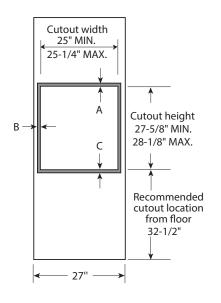
Electric wall ovens are not approved for installation with a plug and receptacle. They must be hard wired in accordance with installation instructions.

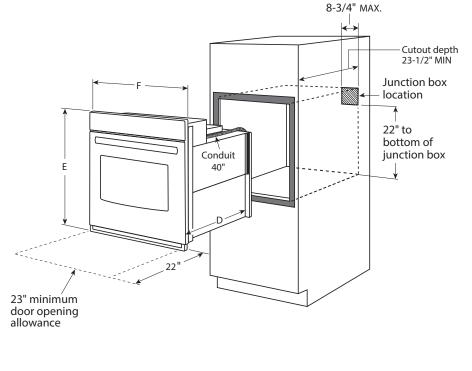
#### **INSTALLATION INFORMATION:**

Before installing, consult installation instructions packed with product for current dimensional data.

KW RATING		
240V	3.6	
208V	2.7	
BREAKER SIZE		
BREAL	KER SIZE	
BREAI 240V	XER SIZE 20 Amps	

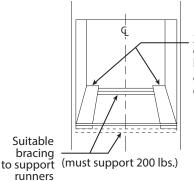






#### **JK3000**

Cabinet	27"
A – Overlap of oven at top of cutout	1"
B – Overlap of oven over side of edges of cutout	1"
C – Overlap of oven at bottom of cutout	1"
Oven	
D – Install depth	23-1/2"
E – Overall height with trim	28-7/8"
F – Overall width	26-3/4"



2 x 4 or equivalent runners level with bottom of cutout and flush with sides of cutout or solid bottom floor.







Listed by Underwriter Laboratories



## **JK3000DF**

## GE 27" Built-In Single Wall Oven

#### **UNDERCOUNTER DIMENSIONS AND INSTALLATION INFORMATION**

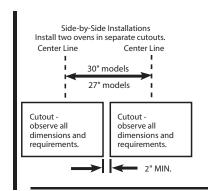
**NOTE:** 36" ribbon cooktops are approved for use over GE 30" single wall ovens and warming drawers. 30" ribbon cooktops are approved for use over GE 30" and GE 27" single wall ovens and warming drawers. Refer to cooktop and wall oven installation information packed with products for current dimensional data.

Electric wall ovens are not approved for installation with a plug and receptacle. They must be hard wired in accordance with installation instructions.

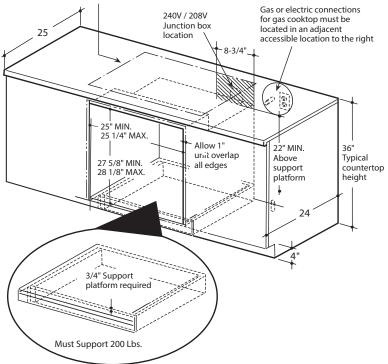
**NOTE:** Oven is rated for use only under GE 30" standard or sealed burner gas and selected GE 30" smoothtop and Calrod® electric cooktops.

**Installation information:** Before installing, consult installation instructions packed with product for current dimensional data.

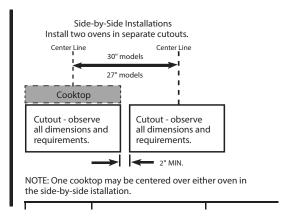
#### SIDE BY SIDE SINGLE OVENS



## Gas or electric cooktops may be installed over this oven. See cooktop installation instructions for cutout size. See label on top of oven for approved cooktop models.



# SIDE BY SIDE SINGLE OVENS UNDER COOKTOP AND COUNTER





## **JK3000DF**

## GE 27" Built-In Single Wall Oven

#### **FEATURES AND BENEFITS**

Self-clean with steam clean option – Clean your oven the way you want  $\,$ 

Self-clean heavy-duty oven racks – Conveniently clean your oven and racks together

Ten-pass bake element – Even baking is assured with heat that covers more surface area

Eight-pass broil element – Get full broil coverage and even browning from edge to edge

4.3 cu. ft. oven capacity - Cook more dishes at once

Black gloss oven interior – Enjoy a clean and sleek appearance

Electronic touch controls – Confidently operate the oven with one easy touch

Hidden bake – Make cleanup easy by eliminating hard-to-reach areas

Audible preheat signal – Know when the oven is ready

Certified Sabbath mode - Prepare foods by kosher standards

Model JK3000DFBB - Black on black

Model JK3000DFWW - White on white

#### **GUARANTEED FIT**

Replacing a similar wall oven from GE or another brand? GE wall ovens are guaranteed for an exact fit to make replacement easy

Visit geappliances.com for more info



